Pressmatic Noblesse Lavatory Basin Tap

Code 17161006 - Chrome

DESCRIPTION

With an innovative design of the other models of Press-Matic® Faucets, this product offers different features with the same functionality and quality of our brand. PressMatic® technology offers greater comfort and safety for all environments, especially in public or with large numbers of people.

TECHNOLOGY AND CHARACTERISTICS







Bi-nickel Chrome

durability

Embedde

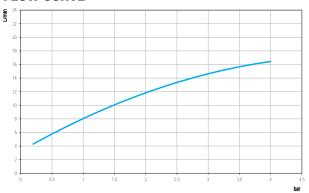
ADVANTAGES

The embedded aerator, besides providing guaranteed savings on water, it is more comfortable to handle and avoids splashing, making the visual appearance of the spout cleaner.

Pressmatic taps are equipped with hydro-mechanical activation; just a slight touch of the hand and it automatically closes after about 6 seconds. The system is practical, guaranteed to be long-lasting, resistant to vandalism, and increased hygiene: as once it is activated, the user does not have any contact with the product. Besides being practical, the products are extremely and long-lasting.

The durability of the products is guaranteed by the chrome finish 40% more resistant to chrome on the market and the exclusive DocolChroma technology that guarantees color and impeccable finish.

FLOW CURVE



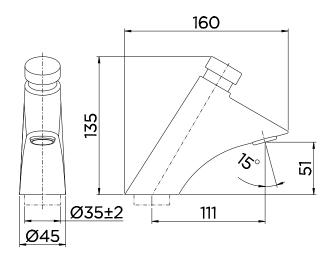
WARRANTY

Call Docol Authorized Distributor in your country.

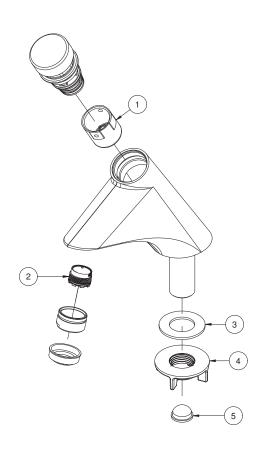
TECHNICAL SPECIFICATIONS

OPENING SYSTEM	Automatically closes
AERATOR	Embedded aerator
GAUGE	1/2" - DN 15
PRESSURE CLASS	From 0,2 to 4 kgf/cm ² or from 3 to 57 psi
MAXIMUM WATER TEMPERATURE	40°C
STANDARD	NBR 13713
PACKAGE CONTENT	1 Tap, 1 Key for Flow Restricted Valve, Orientation sticker and 1 Installation guide
COMPOSITION	Copper alloys, elastomers, engineering plastics and stainless steel
SPOUT MODE	Fixed Spout
ACTIVATION	Button Actuation
INSTALLATION TYPE	Basin

DIMENSIONS



SPARE PARTS



1	KIT CILINDRO D3 PRESCO	17992200
2	KIT AREJADOR CACHE TJ	00402500
3	KIT ANEL RET Ø38	00119200
4	KIT CONTRA PORCA R 1/2 PLAST	17995153
5	KIT TAMPAO Ø15	00500400

WANT YOU KNOW MORE?

REFER TO THE INSTALLATION MANUAL IN OUR WEBSITE.